

Belbrook

2021 Budget Presentation



2021 Budget Summary All Funds

Estimated Beginning Balance	\$6,821,869
Budgeted Income	\$7,088,817
Budgeted Expenses	\$6,840,084
Net Difference	\$248,733
Estimated Ending Balance	\$7,070,601





2021 Budget Summary Transportation Related Funds

Estimated Beginning Balance	\$498,513
Budgeted Income	\$510,550
Budgeted Expenses	\$448,164
Net Difference	\$62,386
Estimated Ending Balance	\$560,898



Bellbrook 2021 Budget Summary **Waste Collection Fund**

Estimated Beginning Balance	\$152,807
Budgeted Income	\$493,000
Budgeted Expenses	\$483,500
Net Difference	\$9,500
Estimated Ending Balance	\$162,307



2021 Budget Summary Water Fund

Estimated Beginning Balance \$3,093,960

Budgeted Income\$1,548,200

Budgeted Expenses \$1,401,418

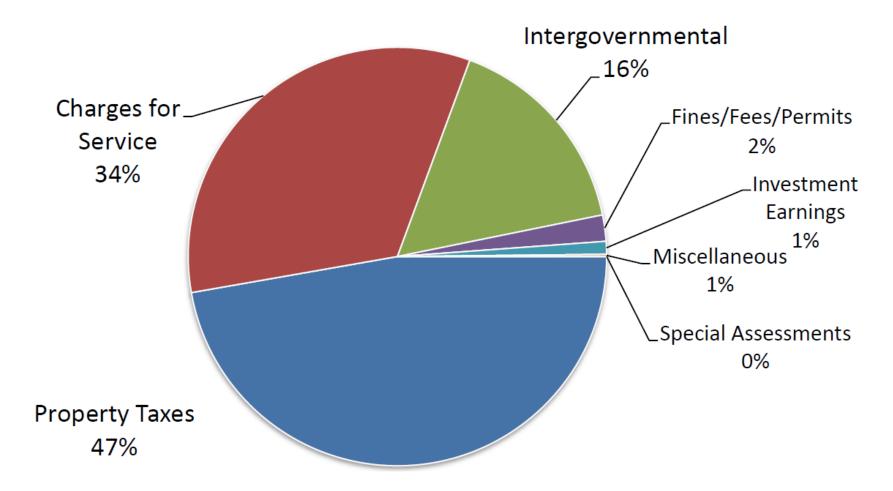
Net Difference

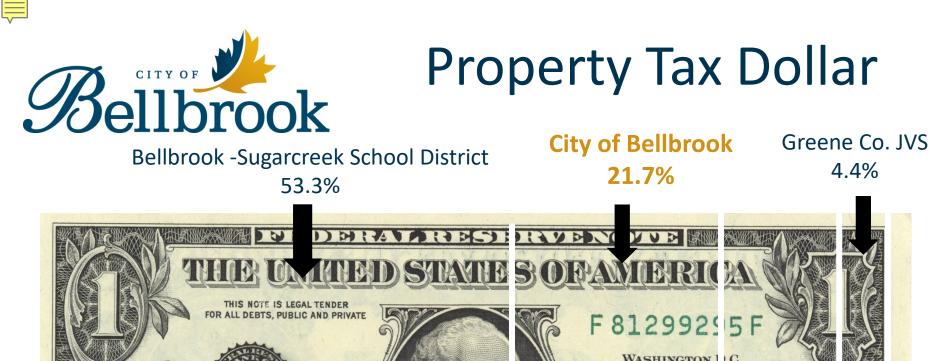
Estimated Ending Balance \$3,240,742

\$146,782



2021 Total Revenue by Source \$6,538,817 (excluding transfers)







Based on 2019 Residential Effective Tax Rates

Greene Co. & Health District 17.8%

Park.

District

2.7%

4.4%



Property Tax Distribution 2019-2020 Based on \$100,000 home

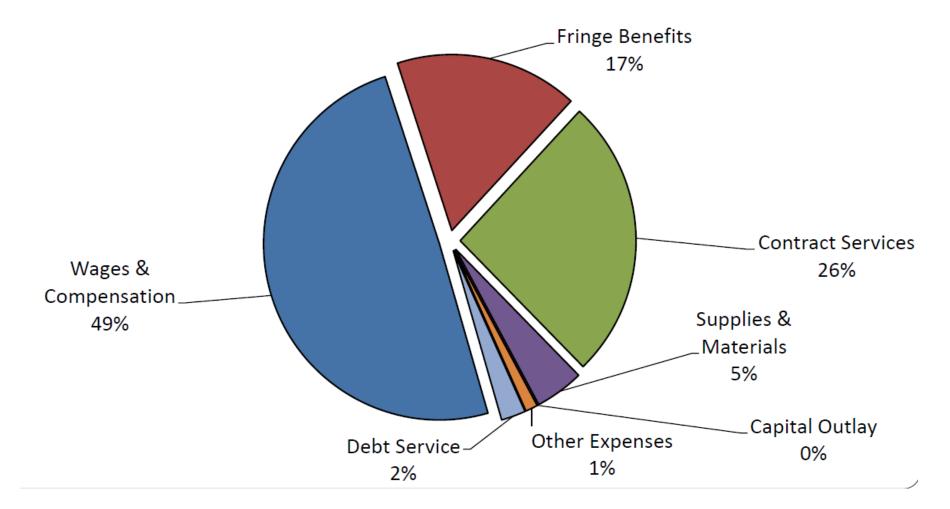
	2019	2020
School District	\$1,300	\$1,301
City of Bellbrook	\$591	\$530
Greene County	\$410	\$409
Joint Vocational School	\$110	\$108
Park District	\$67	\$67
Health District	\$24	\$24
Total	\$2,502	\$2,439
	Difference	(\$63)



	2012 Costs	2021 Costs
Property Taxes	\$834	\$875
Water Fees	\$271	\$271
Waste Fees	\$192	\$186
Total	\$1,297	\$1,332
Change from 2012		\$35
Based on a \$150,000 home value with average quarterly water usage		

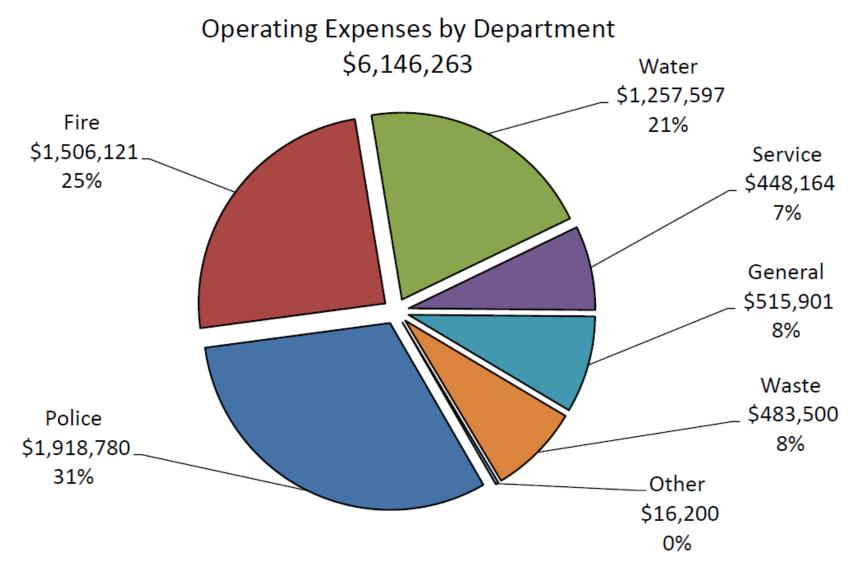


2021 Budget Breakdown \$6,290,084 (excluding transfers)



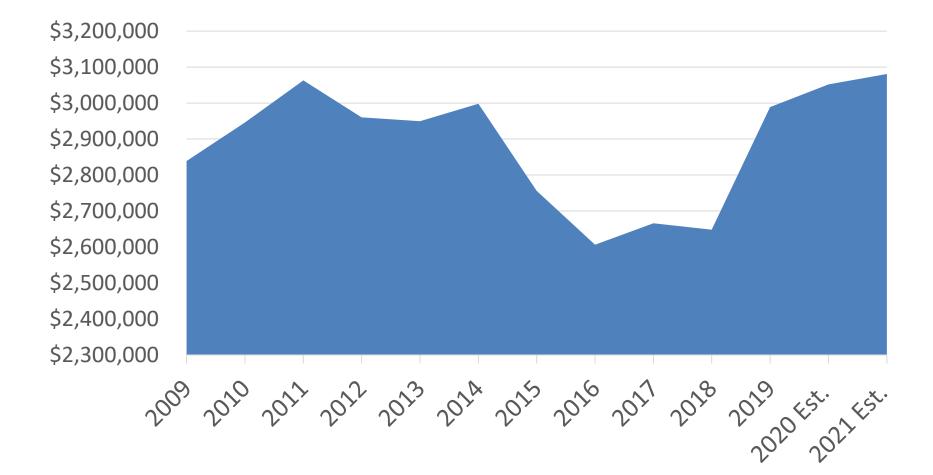


2021 Operating Expenses



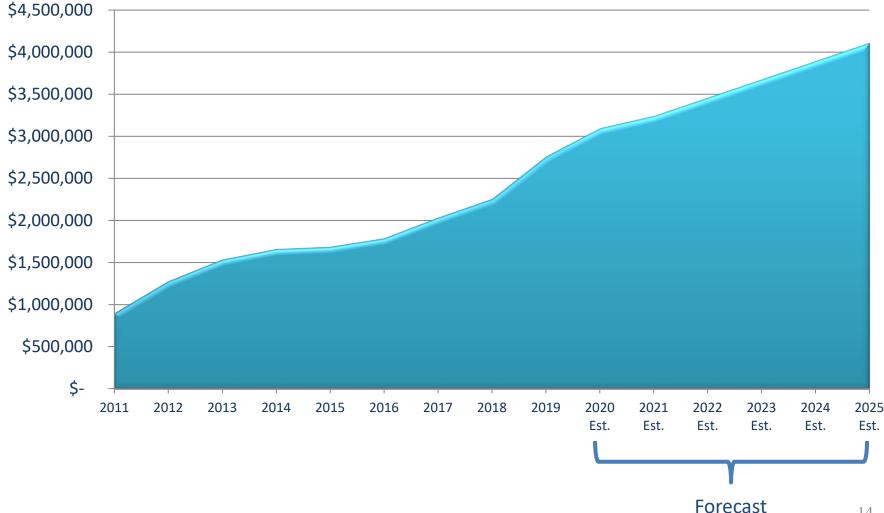


Year End Fund Balance (Property Tax Supported Funds)





Year End Fund Balance (Water Fund)



14



2021 Capital Improvement Program

Was not included in the 2021 budget at this point. Will be revisited at beginning of the year.